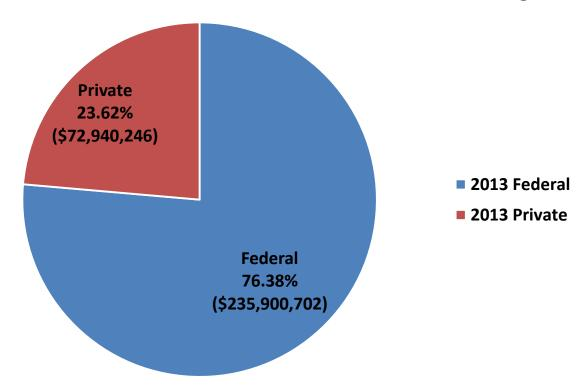
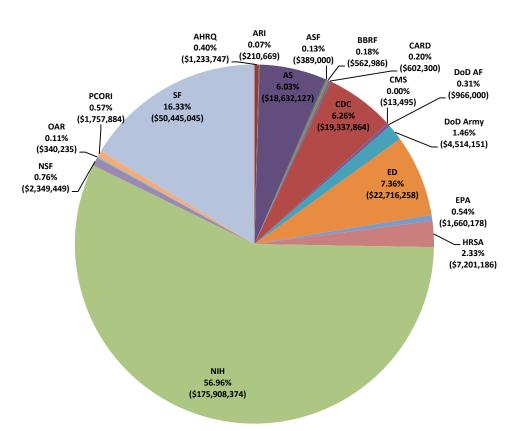
2013 Federal vs. Private Autism Research Funding



Source	2013 Funding	2013 Project Count	Percentage of 2013 Funding
Federal	\$ 235,900,702.00	688	76.38%
Private	\$ 72,940,245.58	603	23.62%
TOTAL	\$ 308,840,947.58	1291	100.00%

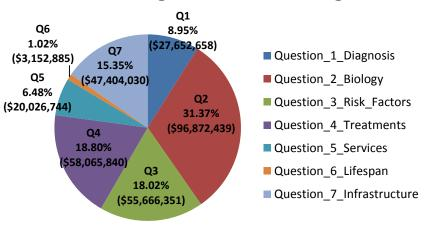
Percentage of 2013 Funding by Agency/Organization

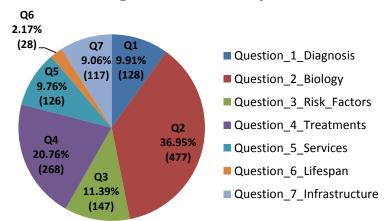


Federal or Private Funder		2013 Funding	Percentage of 2013 Funding
Administration for Children and			
Families (ACF)	\$	-	0.00%
Agency for Healthcare Research and	\$	1 222 747 00	0.40%
Quality (AHRQ) Autism Research Institute (ARI)	\$ \$	1,233,747.00 210,669.00	0.40%
Autism Speaks (AS)	\$	18,632,126.56	6.03%
Autism Science Foundation (ASF)	\$	389,000.00	0.03%
Brain and Behavior Research	ې	383,000.00	0.13%
Foundation (BBRF)	\$	562,985.95	0.18%
Center for Autism and Related			
Disorders (CARD)	\$	602,300.00	0.20%
Centers for Disease Control and			
Prevention (CDC)	\$	19,337,864.00	6.26%
Centers for Medicare and Medicaid	\$	12 405 00	0.00%
Services (CMS) Department of Defense – Air Force	Ş	13,495.00	0.00%
(DoD AF)	\$	966,000.00	0.31%
Department of Defense – Army (DoD		300,000.00	0.3170
Army)	\$	4,514,151.00	1.46%
Department of Education (ED)	\$	22,716,258.00	7.36%
Environmental Protection Agency			
(EPA)	\$	1,660,178.00	0.54%
Health Resources and Services			
Administration (HRSA)	\$	7,201,186.00	2.33%
National Institutes of Health (NIH)	\$	175,908,374.00	56.96%
National Science Foundation (NSF)	\$	2,349,449.00	0.76%
Organization for Autism Research		0.00 00= 00	0.110/
(OAR)	\$	340,235.26	0.11%
Patient-Centered Outcomes Research Institute (PCORI)	\$	1,757,884.04	0.57%
Simons Foundation (SF)	\$	50,445,044.77	16.33%
Simons Foundation (SF)	ڔ	30,443,044.77	10.35%
TOTAL	\$	308,840,947.58	100.00%

Percentage of 2013 Funding

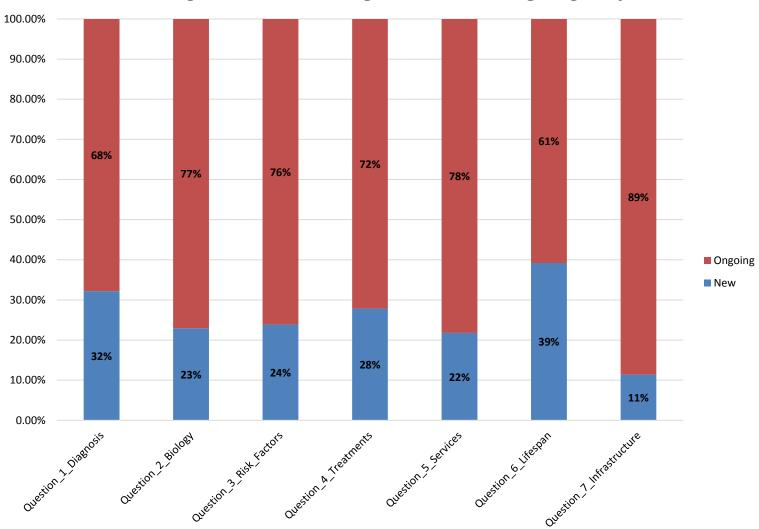
Percentage of 2013 Project Count



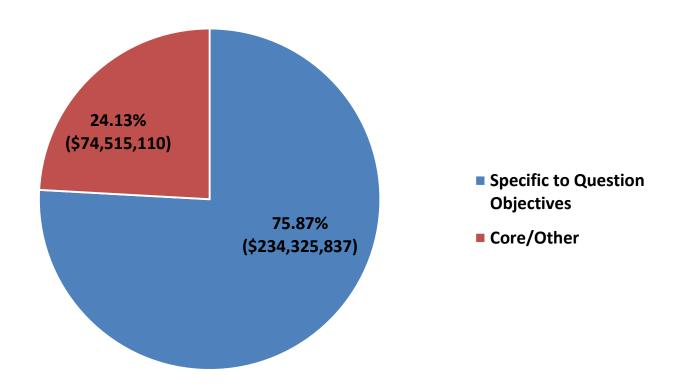


Strategic Plan Question	2013 Funding	Percentage of 2013 Funding	2013 Project Count	Percentage of 2013 Project Count	
Question 1: Diagnosis	\$ 27,652,658.19	8.95%	128	9.91%	
Question 2: Biology	\$ 96,872,439.13	31.37%	477	36.95%	
Question 3: Risk Factors	\$ 55,666,350.95	18.02%	147	11.39%	
Question 4: Treatments	\$ 58,065,840.36	18.80%	268	20.76%	
Question 5: Services	\$ 20,026,744.18	6.48%	126	9.76%	
Question 6: Lifespan	\$ 3,152,885.02	1.02%	28	2.17%	
Question 7: Infrastructure	\$ 47,404,029.75	15.35%	117	9.06%	
TOTAL	\$ 308,840,947.58	100.00%	1291	100.00%	

Percentage of 2013 Funding for New vs. Ongoing Projects

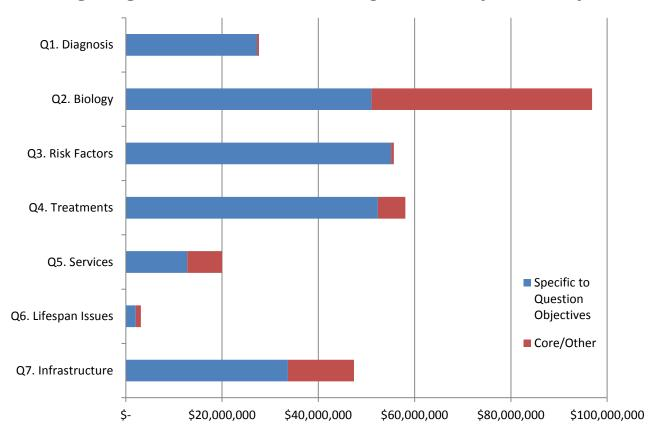


2013 Funding: Alignment with IACC Strategic Plan Objectives



	2013 Funding	Percentage of 2013 Funding
Specific to Question Objectives	\$ 234,325,837.18	75.87%
Core/Other	\$ 74,515,110.40	24.13%
TOTAL	\$ 308,840,947.58	100.00%

2013 Funding: Alignment with IACC Strategic Plan Objectives by Question



		1. nosis	Q2. Biology	Q3. Risk Factors	Q4. Treatments	Q5. Services	Q6. Lifespan Issues	Q7. Infrastructure
Specific to Question Objectives	\$ 27,26	62,721.19 \$	\$ 51,072,288.33	\$ 55,128,524.9	5 \$ 52,351,118.36	\$ 12,776,635.18	\$ 2,062,646.42	\$ 33,671,902.75
Core/Other	\$ 38	89,937.00	\$ 45,800,150.80	\$ 537,826.0) \$ 5,714,722.00	\$ 7,250,109.00	\$ 1,090,238.60	\$ 13,732,127.00
Core/Other (%)		1.41%	47.28%	0.979	9.84 %	36.20%	34.58%	28.97%

Question 6: Lifespan

	2013 Funding*	2013 Project Count	Percentage of 2013 Question Funding
Question_6_Lifespan	\$ 3,152,885.02	28	100.00%
6SA. Launch at least two studies to assess and characterize variation in the quality of life for adults on the ASD spectrum as it relates to characteristics of the service delivery system (e.g., safety, integrated employment, post-secondary educational opportunities, community inclusion, self-determination, relationships, and access to health services and community-based services) and determine best practices by 2012. IACC Recommended Budget: \$5,000,000 over 3 years.	\$ 1,118,556.52	9	35.48%
6SB. Evaluate at least one model, at the State and local level, in which existing programs to assist people with disabilities (e.g., Social Security Administration, Rehabilitation Services Administration) meets the needs of transitioning youth and adults with ASD by 2013. IACC Recommended Budget: \$5,000,000 over 3 years.	\$ -	0	0.00%
6SC. Develop one method to identify adults across the ASD spectrum who may not be diagnosed, or are misdiagnosed, to support service linkage, better understand prevalence, and track outcomes with consideration of ethical issues (insurance, employment, stigma) by 2015. IACC Recommended Budget: \$8,400,000 over 5 years.	\$ 240,000.00	1	7.61%
6SD. Conduct at least one study to measure and improve the quality of lifelong supports being delivered in community settings to adults across the spectrum with ASD through provision of specialized training for direct care staff, parents, and legal guardians, including assessment and development of ASD-specific training, if necessary, by 2015. IACC Recommended Budget: \$7,500,000 over 5 years.	\$ -	1	0.00%
6LA. Develop at least two individualized community-based interventions that improve quality-of-life or health outcomes for the spectrum of adults with ASD by 2015. IACC Recommended Budget: \$12,900,000 over 5 years.	\$ 290,180.00	5	9.20%
6LB. Conduct one study that builds on carefully characterized cohorts of children and youth with ASD to determine how interventions, services, and supports delivered during childhood impact adult health and quality of life outcomes by 2015. IACC Recommended Budget: \$5,000,000 over 5 years.	\$ 353,909.90	2	11.22%
6LC. Conduct comparative effectiveness research that includes a cost-effectiveness component to examine community-based interventions, services, and supports to improve health outcomes and quality of life for adults on the ASD spectrum over age 21 by 2018. Topics should include: o Community housing for people with ASD; o Successful life transitions for people with ASD, including from post-secondary education to adult services, employment, sibling relationships, and day programs; and o Meeting the service and support needs of older adults with ASD. IACC Recommended Budget: \$6,000,000 over 5 years.	\$ <u>.</u>	0	0.00%
6LD. Conduct implementation research to test the results from comparative effectiveness research in real-world settings including a cost-effectiveness component to improve health outcomes and quality of life for adults over 21 on the ASD			
spectrum by 2023. IACC Recommended Budget: \$4,000,000 over 5 years.	\$ 60,000.00	2	1.90%
60. Not specific to Question 6 objectives	\$ 1,090,238.60	8	34.58%

^{*}Any objective colored **green** has funding which is greater than or equal to the recommended funding for the year (determined by annualizing the recommended budget associated with that objective); any objective colored **yellow** has active projects, but with funding that totals less than the annualized recommended amount, while any objective colored **red** has no active projects and received no funding in 2013. Objectives whose overarching aim (e.g., the ultimate goal of the research) was achieved in a previous year are colored pale green.